Montana Law Enforcement Personnel



2010

Published by the Montana Board of Crime Control (MBCC) Statistical Analysis Center

Mike Anderson, Chair Don Merritt, Acting Executive Director

Prepared by
Kathy Ruppert, Data Manager
Jimmy Steyee, SAC Director/Statistician

Published: July 2011

5 S Last Chance Gulch PO Box 1408 Helena MT 59620-1408 (406) 444-3604 Fax (406) 444-4722 TTY (406) 444-7099 mbcc@mt.gov

Alternative formats of this document will be provided upon request.

Persons with disabilities who require this material in another format should contact the Montana Board of Crime Control at

5 S Last Chance Gulch

PO Box 1408 Helena MT 59620-1408

Phone (406) 444-3604 Fax (406) 444-4722 TTY (406) 444-7099

TABLE OF CONTENTS

Introduction
Full-time Law Enforcement Personnel2
Part-time Sworn and Reserve Personnel2
Full-time Sworn Officers by Gender3
Agencies with Full-time Sworn Officers4
Sheriff's Office Detention Personnel5
Tribal Agency Detention Personnel6
Sheriff's Office Full-time Officers per 1,0007
Police Department Full-time Officers per 1,0009
Sheriff's Office Average Starting Salary11
Police Department Average Starting Salary13
Tribal Agency Average Starting Salary14
Sheriff's Office School Resource Officers15
Police Department School Resource Officers15
Tribal Agency School Resource Officers16
Sheriff's Office Gang Units16
Police Department Gang Units16
Tribal Agency Gang Units16
Sheriff's Office & Police Department 10 Year Trends
Incidents by Agency20
Arrests by Agency22
MBCC Baord Members

2010 LAW ENFORCEMENT PERSONNEL

The Montana Board of Crime Control (MBCC) conducts an annual personnel survey of the state's law enforcement agencies. The survey is used to determine the number and type of personnel employed by Montana law enforcement agencies as of October 31 of that year.

The law enforcement agencies include police departments, county sheriffs' offices, state agencies whose employees have the power of arrest, Tribal law enforcement agencies, university police, and airport securities. Federal employees working in Montana i.e. Federal Bureau of Investigation, Drug Enforcement Agency, and Border Patrol are not included in the survey.

A total of 126 law enforcement agencies responded to the 2010 survey. Information for six agencies (Hardin and Broadus Police Departments; Division of Criminal Investigation – DOJ and Department of Livestock; Logan International and Missoula County Airports) was not available. The MBCC would not be able to present this information if it weren't for the cooperation of these law enforcement agencies. The effort and time that went into completing the survey are greatly appreciated.

Sworn officers are those with the power to make arrests. A sworn officer may be either a staff or line officer. Staff officer functions are primarily administrative, while a line officer basically provides direct services. Civilian employees in sheriffs' offices and police departments typically include the detention officers, dispatchers, records personnel, and office staff. They do not have powers of arrest. enforcement officers have the same powers as full-time officers. Reserve personnel are part-time volunteer members of a law enforcement agency. The appointing authority has control of officer's scope authority. а reserve of

An estimated total population of 989,415 for 2010 was used to calculate the statewide rate per capita. This population includes police departments and county sheriffs' offices. The United States Department of Justice, Federal Bureau of Investigation, provides this estimated population. An additional 33,042 was used to account for University of Montana and Montana State University students. Family members of students living in university housing are included.

1

7/14/11

Full-time Law Enforcement Personnel							
Type of Agency	Number of Agencies	Sworn Personnel	Civilian Personnel	Total Full-time Employees			
Sheriff's Offices	56	737	785	1,522			
Police Departments	52	736	166	902			
Total PD & SO	108	1,473	951	2,424			
Airport Security	3	11	0	11			
State Agencies	5	434	65	499			
Tribal Agencies	7	107	49	156			
University Security	3	38	30	68			
Total, Other Agencies	18	590	144	734			
_							
Statewide Totals	126	2,063	1,095	3,158			

Part-time Sworn and Reserve Personnel						
	Reserve Officers	Part-time Sworn Officers				
Sheriff's Offices	362	16				
Total Agencies	42	12				
Police Departments	73	37				
Total Agencies	27	19				
Total Sheriff's Offices & Police Departments	435	53				
Total Agencies	69	31				

2

Police Departments does include 2 Universities.

7/14/11

Full-time Sworn Officers by Gender						
Agency	Number of Male Officers	%	Number of Female Officers	%		
Sheriff's Offices	703	95%	34	5%		
Police Departments	684	93%	52	7%		
Subtotal	1,387	94%	86	6%		
Airport Security	11	100%	0	0%		
State Agencies	409	94%	25	6%		
Tribal Agencies	98	92%	9	8%		
University Security	35	92%	3	8%		
Totals	1,940	94%	123	6%		

Agencies with Full-time Sworn Officers					
State Agencies	Number of Sworn Officers	Number of Civilians			
Department of Corrections	3	3			
Fish, Wildlife and Parks, DOJ	102	6			
Gambling Investigation Bureau, DOJ	21	3			
Highway Patrol Division, DOJ	226	53			
Motor Carriers, DOT	82	0			
Total 5 Agencies	434	65			
Universities					
Montana State University Police Department	17	16			
University of Montana Office of Public Security	13	12			
Montana State University - Billings Police Department	8	2			
Total 3 Agencies	38	30			
Airports					
Bert Mooney Airport Police	3	0			
Gallatin Airport Authority Department of Public Safety	7	0			
Great Falls International Airport Authority Police	1	0			
Total 3 Agencies	11	0			
Tribal Agencies					
BIA Office of Justice Services, Crow Agency	15	6			
Blackfeet Law Enforcement Services	11	11			
Flathead Tribal Police Department	24	7			
Fort Belknap Tribal Police Department	13	6			
Fort Peck Tribes Department of Law & Justice Police	22	2			
Northern Cheyenne Agency	15	7			
Rocky Boy Tribal LEA	7	10			
Total 7 Agencies	107	49			

Agencies missing data: State Agencies Division of Criminal Investigations, DOJ Department of Livestock

Airports Logan International Airport Missoula County Airport

SHERIFF'S OFFICE DETENTION PERSONNEL

		Adult Detention	Juvenile Detention	Total Detention
Agency	Population	Officers	Officers	Personnel
Beaverhead Sheriff's Office	4,764	5	0	5
Big Horn Sheriff's Office	13,136	6	0	6
Broadwater Sheriff's Office	4,869		0	6
Cascade Sheriff's Office	22,929	83	0	83
Chouteau Sheriff's Office	3,688		0	2
Custer Sheriff's Office	3,074		0	8
Dawson Sheriff's Office	3,932	48	0	48
Anaconda-Deer Lodge Law	0.700	,	0	,
Enforcement Agency	8,792	6	0	6
Fallon Sheriff's Office	1,088	5	0	5
Fergus Sheriff's Office	5,279		0	6
Flathead Sheriff's Office	54,952		10	36
Gallatin Sheriff's Office	38,832	31	0	31
Glacier Sheriff's Office	10,495	6	0	6
Hill Sheriff's Office	7,015	9	0	9
Jefferson Sheriff's Office	10,192	4	0	4
Lake County Sheriff's Office	20,772	17	0	17
Lewis & Clark Sheriff's Office	30,266	23	0	23
Liberty Sheriff's Office	1,723	5	0	5
Lincoln Sheriff's Office	13,960	7	0	7
Madison Sheriff's Office	6,491	2	0	2
Mineral Sheriff's Office	3,853	4	0	4
Missoula Sheriff's Office	40,108	77	17	94
Musselshell Sheriff's Office	4,641	8	0	8
Park Sheriff's Office	8,606	8	0	8
Pondera Sheriff's Office	3,317	9	0	9
Ravalli Sheriff's Office	32,367	19	0	19
Richland Sheriff's Office	4,489	10	11	21
Roosevelt Sheriff's Office	6,649	8	0	8
Rosebud Sheriff's Office	6,910	4	0	4
Sanders Sheriff's Office	7,949	3	0	3
Butte-Silver Bow Law Enforcement	33,009	28	0	
Department	33,009	∠ŏ	U	28
Toole Sheriff's Office	5,174	2	0	2
Valley Sheriff's Office	3,879	4	0	4
Wheatland Sheriff's Office	2,038	4	0	4
Yellowstone Sheriff's Office	32,487	51	0	51
Totals				
35 Agencies	461,725	544	38	582

TRIBAL AGENCY DETENTION PERSONNEL

Agency	Adult Detention Officers	Juvenile Detention Officers	Total Detention Personnel
BIA Office of Justice Services, Crow Agency	6	0	6
Flathead Tribal Police Department	7	0	7
Fort Peck Tribes Department of Law &	7	9	16
Northern Cheyenne Agency	6	10	16
Rocky Boy Tribal LEA	6	0	6
Totals 5 Agencies	32	19	51

SHERIFF'S OFFICE FULL-TIME OFFICERS per 1,000

SHERIFF'S OFFICE FULL-TIME OFFICERS per 1,000						
Agency	Population	Total Full-time Male Sworn	Total Full-time Female Sworn	Total Full-time Sworn	Full-time Sworn Officers per 1,000	
		tion Over 25,00		1	1	
Flathead County Sheriff's Office	54,952	51	2	53	0.96	
Missoula County Sheriff's Office	40,108	47	1	48	1.20	
Gallatin County Sheriff's Office	38,832	43	5	48	1.24	
Butte-Silver Bow Law Enforcement Department	33,009	43 50	6	49 54	1.48	
Yellowstone County Sheriff's Office	32,487		4		1.66	
Ravalli County Sheriffs Office	32,367	30 43	0 1	30 44	0.93	
Lewis & Clark County Sheriff's Office Totals	30,266	43	I	44	1.45	
7 Agencies	262,021	307	19	326	1.24	
	Donulati	10 000 24	000			
Casaada Cauntu Chaviffia Offica		on 10,000 - 24,		1 22	1 40	
Cascade County Sheriff's Office	22,929	29	3	32	1.40	
Lake County Sheriff's Office Lincoln County Sheriff's Office	20,772 13,960	23 20	0	25 20	1.20	
Big Horn County Sheriff's Office	13,960	14	1	15	1.43	
Glacier County Sheriff's Office	10,495	12	0	12	1.14	
Jefferson County Sheriff's Office	10,493	13	0	13	1.14	
Totals	10,192	13	0	13	1.20	
6 Agencies	91,484	111	6	117	1.28	
	Donulai	tion 5,000 - 9,9	00			
Anaconda-Deer Lodge Law Enforcement Agency	8,792	17	1	18	2.05	
Park County Sheriff's Office	8,606	12	1	13	1.51	
Sanders County Sheriff's Office	7,949	8	0	8		
Powell County Sheriff's Office	7,949	10	0	10	1.01	
		12	1	13	1.40	
Hill County Sheriff's Office	7,015 6,910	13	0	13	1.85	
Rosebud County Sheriff's Office		7		7	1.88	
Stillwater County Sheriff's Office	6,825		0		1.03	
Roosevelt County Sheriff's Office	6,649	11	0	11 10	1.65	
Madison County Sheriff's Office	6,491	10	0		1.54	
Teton County Sheriff's Office	6,094 5,479	9	0	9	1.48	
Carbon County Sheriff's Office		8	0	8	1.46	
Fergus County Sheriff's Office	5,279	8	1	9	1.70	
Blaine County Sheriff's Office	5,211	8	0	8	1.54	
Toole County Sheriff's Office	5,174	11	1	12	2.32	
Totals 14 Agencies	93,601	144	5	149	1.59	
			•			
Drandwater County Charles Offi-		tion Under 5,00		10	2.05	
Broadwater County Sheriff's Office	4,869		1	10	2.05	
Beaverhead County Sheriff's Office	4,764	6	0	6	1.26	
Musselshell Sheriff's Office	4,641	8	0	8	1.72	
Dawson County Sheriff's Office	3,932	<u>4</u> 7	1	5 7	1.27	
Phillips County Sheriff's Office	3,914	8	0	8	1.79	
Valley County Sheriff's Office Mineral County Sheriff's Office	3,879 3,853	6	0	6	2.06 1.56	
Sweet Grass County Sheriff's Office	3,853	6	0	6	1.50	
Chouteau County Sheriffs Office	3,688	9	0	9	2.44	
Richland County Sheriff's Office	3,649	7	0	7	1.92	
Pondera County Sheriff's Office	3,849	9	0	9	2.71	
Sheridan County Sheriff's Office	3,317	7	0	7	2.19	
Custer County Sheriff's Office	3,171	6	0	6	1.95	
Granite County Sheriff's Office	2,902	5	0	5	1.72	
Judith Basin County Sheriff	2,038	4	0	4	1.72	
Wheatland County Sheriff's Office	2,038		1	5	2.45	
wineauana county oneith 3 Office	2,030	+	1 1	. J	2.40	

Meagher County Sheriff's Office	1,918	4	0	4	2.09
Liberty County Sheriff's Office	1,723	5	0	5	2.90
Daniels County Sheriff's Office	1,686	3	0	3	1.78
Powder River County Sheriff's Office	1,657	3	0	3	1.81
McCone County Sheriff's Office	1,604	4	0	4	2.49
Carter County Sheriff's Office	1,197	3	0	3	2.51
Garfield County Sheriff's Office	1,172	2	0	2	1.71
Prairie County Sheriff's Office	1,108	3	0	3	2.71
Fallon County Sheriff's Office	1,088	3	0	3	2.76
Golden Valley County Sheriff	1,068	2	0	2	1.87
Wibaux County Sheriff's Office	887	2	0	2	2.25
Treasure County Sheriff's Office	596	1	1	2	3.36
Petroleum County Sheriff's Office	438	1	0	1	2.28
Totals					
29 Agencies	73,585	141	4	145	1.97
Grand Totals					
56 Agencies	520,691	703	34	737	1.42
Totals PD & SO					
110 Agencies	1,022,457	1,414	89	1,503	1.47

POLICE DEPARTMENT FULL-TIME OFFICERS per 1,000

		Total Full-time	Total Full-time	Total Full-time	Full-time Sworn
Agency	Population	Male Sworn	Female Sworn	Sworn	Officers per 1,000
		opulation Over 1		1	,
Billings Police Department	108,039	111	13	124	1.15
Totals	400.000	444	4.0		
1 Agency	108,039	111	13	124	1.15
	Po	pulation 50,000	- 99,999		
Missoula Police Department	70,559	88	12	100	1.42
Great Falls Police Department	59,984	81	4	85	1.42
Totals					
2 Agencies	130,543	169	16	185	1.42
	Po	pulation 25,000	- 49.999		
Bozeman Police Department	40.892	51	6	57	1.39
Helena Police Department	30,520		3	50	1.64
Totals			-		
2 Agencies	71,412	98	9	107	1.50
	D		24.000		
Kalispell Police Department	22,568	pulation 10,000 31	- 24,999 3	34	1.51
University of Montana Office of					
Public Safety	16,800	13	0	13	0.77
Montana State University Police			_		
Department	16,242	14	3	17	1.05
Totals					
3 Agencies	55,610	58	6	64	1.15
	_				
Harma Dallas Danasturant	9,726	opulation 5,000	· ·	10	1.95
Havre Police Department Whitefish Police Department	8,776		0	19 17	1.95
Belgrade Police Department	8,518		0	15	1.74
Miles City Police Department	8,141		0	17	2.09
Livingston Police Department	7,461	13	1	14	1.88
Laurel Police Department	6,841	13	0	13	1.90
Lewistown Police Department	5,936	14	0	14	2.36
Columbia Falls Police Department	5,569		0	9	1.62
Polson Police Department	5,383		1	12	2.23
Hamilton Police Department	5,129	14	1	15	2.92
Totals	71 400	142	3	145	2.02
10 Agencies	71,480	142	3	145	2.03
	F	Population Unde	r 5,000		
Sidney Police Department	4,855		1	10	2.06
Glendive Police Department	4,635		1	9	1.94
Dillon Police Department	4,250		0	8	1.88
Cut Bank Police Department	3,179		0	7	2.20
Libby Police Department	2,898		1	6	2.07
Glasgow Police Department	2,854		2	10 8	3.50 3.12
Wolf Point Police Department Red Lodge Police Department	2,562 2,531		0	7	2.77
Conrad Police Department	2,481		0	5	2.02
Colstrip Police Department	2,395		1	6	2.51
East Helena Police Department	2,204		0	5	2.27
Stevensville Police Department	2,087		0	2	0.96
Columbus Police Department	2,078	4	0	4	1.92
Ronan Police Department	2,030		0	5	2.46
Three Forks Police Department	2,004		0	2	1.00
Manhattan Police Department	1,712		0	1	0.58
Baker Police Department	1,647	3	0	3	1.82

9

7/14/11

West Yellowstone Police Department	1,549	5	0	5	3.23
Boulder Police Department	1,503	1	1	2	1.33
Thompson Falls Police Department	1,450	3	0	3	2.07
Fort Benton Police Department	1,438	4	0	4	2.78
Chinook Police Department	1,270	3	0	3	2.36
Plains Police Department	1,268	3	0	3	2.37
Ennis Police Department	1,077	1	0	1	0.93
Eureka Police Department	1,002	3	0	3	2.99
Troy Police Department	969	3	0	3	3.10
Poplar Police Department	886	3	0	3	3.39
Fairview Police Department	840	1	1	2	2.38
Pinesdale Police Department	832	0	0	0	0.00
St. Ignatius Police Department	814	2	0	2	2.46
Bridger Police Department	740	2	0	2	2.70
Darby Police Department	720	2	0	2	2.78
Joliet Police Department	650	1	0	1	1.54
Hot Springs Police Department	590	2	0	2	3.39
Fromberg Police Department	438	1	0	1	2.28
Brockton Police Department	244	1	0	1	4.10
Totals					
36 Agencies	64,682	133	8	141	2.18
Grand Totals					
54 Agencies	501,766	711	55	766	1.53
	1		T .		
Totals PD & SO					
*Police Departments includes 2 Universities	1,022,457	1,414	89	1,503	1.47

*Police Departments includes 2 Universities.

SHERIFF'S OFFICE AVERAGE STARTING SALARY

		Law Enforcement Officer	Total Full-time
_			
Agency	Population	Average Salary	Sworn Officers
	Population Over 2	5 000	
Flathead County Sheriff's Office	54,952		53
Missoula County Sheriff's Office	40,108	_	48
Gallatin County Sheriff's Office	38,832	_	48
Butte-Silver Bow Law Enforcement Department	33,009	_	49
Yellowstone County Sheriff's Office	32,487	_	54
Ravalli County Sheriffs Office	32,367	_	30
Lewis & Clark County Sheriff's Office	30,266	_	44
Totals	Average Size	Average Salary	
7 Agencies	37,432	\$44,491.54	326
	Denulation 10 000	24.000	
Cascade County Sheriff's Office	Population 10,000 - 22,929	24,999 	22
Lake County Sheriff's Office	22,929	-	32 25
Lincoln County Sheriff's Office		_	
Big Horn County Sheriff's Office	13,960	_	20 15
Glacier County Sheriff's Office	13,136 10,495	_	15
Jefferson County Sheriff's Office		_	
Totals	10,192 Average Size	Average Salary	13
6 Agencies	15,247	\$38,786.22	117
U Agencies	13,241	38786.22	117
	Population 5,000 -		
Anaconda-Deer Lodge Law Enforcement Agency	8,792	-	18
Park County Sheriff's Office	8,606		13
Sanders County Sheriff's Office	7,949		8
Hill County Sheriff's Office	7,015		13
Rosebud County Sheriff's Office	6,910		13
Stillwater County Sheriff's Office	6,825		7
Roosevelt County Sheriff's Office	6,649		11
Madison County Sheriff's Office	6,491		10
Teton County County Sheriff's Office	6,094		9
Carbon County Sheriff's Office	5,479		8
Fergus County Sheriff's Office	5,279		9
Blaine County Sheriff's Office	5,211		8
Toole County Sheriff's Office	5,174		12
Totals	Average Size	Average Salary	
13 Agencies	6,652	\$36,926.31	139
	Population Under	5 000	
Broadwater County Sheriff's Office	4.869	1000	10
Beaverhead County Sheriff's Office	4.764	_	6
Musselshell Sheriff's Office	4.641		8
Dawson County Sheriff's Office	3,932		5
Phillips County Sheriff's Office	3,914		7
Valley County Sheriff's Office	3,879		8
Mineral County Sheriff's Office	3,853		6
Sweet Grass County Sheriff's Office	3,694		6
Chouteau County Sheriffs Office	3,688		9
Richland County Sheriff's Office	3,649		7
Pondera County Sheriff's Office	3,317		9
Sheridan County Sheriff's Office	3,191		7
Custer County Sheriff's Office	3,074		6
Granite County Sheriff's Office	2,902		5
Judith Basin County Sheriff	2,038		4
Wheatland County Sheriff's Office	2,038		5
Meagher County Sheriff's Office	1,918		4
<u></u>	•		

27 Agencies	Average Size 2,631	Average Salary \$32,346.79	140
Totals	Average Size	Average Salary	
Petroleum County Sheriff's Office	438		1
Treasure County Sheriff's Office	596		2
Golden Valley County Sheriff	1,068		2
Fallon County Sheriff's Office	1,088		3
Prarie County Sheriff's Office	1,108		3
Garfield County Sheriff's Office	1,172		2
Carter County Sheriff's Office	1,197		3
McCone County Sheriff's Office	1,604		4
Daniels County Sheriff's Office	1,686		3
Liberty County Sheriff's Office	1,723		5

Average Starting Salary was not available for Powell, Powder River & Wibaux Sheriff's Offices

POLICE DEPARTMENT AVERAGE STARTING SALARY

		Law Enforcement Officer	Total Full-time
Agency	Population	Average Salary	Sworn Officers
	Population 50,000 -	110 000	
Billings Police Department	108,039	110,000	124
Missoula Police Department	70.559	_	100
Great Falls Police Department	59,984	_	85
Totals	Average Size	Average Salary	
3 Agencies	79,527	\$45,592.27	309
	Population 25,000 -	49.999	
Bozeman Police Department	40.892		57
Helena Police Department	30,520		50
Totals	Average Size	Average Salary	
3 Agencies	35,706	\$42,954.00	107
	Population 10,000 -	24,999	
Kalispell Police Department	22,568	_	34
University of Montana Office of Public Safety	16,800		13
Montana State University Police Department	16,242		17
Totals	Average Size	Average Salary	
3 Agencies	18,537	\$46,322.40	64
Havre Police Department	Population 5,000 - 9,726	9,999	19
Whitefish Police Department	8,776	_	19 17
Belgrade Police Department	8,518	_	15
Miles City Police Department	8,141	_	17
Livingston Police Department	7,461	_	14
_aurel Police Department	6,841		13
Lewistown Police Department	5,936	_	13 14
Columbia Falls Police Department	5,569	_	9
Polson Police Department	5,383	_	12
Hamilton Police Department	5,129	_	15
Totals	Average Size	Average Salary	10
10 Agencies	7,148	\$37,058.42	145
	Population Under	5,000	
Sidney Police Department	4,855		10
Glendive Police Department	4,635		9
Dillon Police Department	4,250		8
Cut Bank Police Department	3,179		7
Libby Police Department	2,898		6
Glasgow Police Department	2,854		10
Wolf Point Police Department	2,562		8
Red Lodge Police Department	2,531		7
Conrad Police Department	2,481	_	5
Colstrip Police Department	2,395	_	6
East Helena Police Department	2,204	_	5
Stevensville Police Department	2,087	_	2
Columbus Police Department	2,078		4
Ronan Police Department	2,030	_	5
Three Forks Police Department	2,004	_	2
Manhattan Police Department	1,712	_	1
Baker Police Department	1,647	_	3
West Yellowstone Police Department	1,549	_	5
Boulder Police Department	1,503	_	2
Thompson Falls Police Department	1,450	_	3
Fort Benton Police Department	1,438	_	4
Plains Police Department	1,268	_	3
Ennis Police Department	1,077	_	1
Eureka Police Department	1,002	_	3
Froy Police Department	969	_	3
Poplar Police Department	886	_	3
Fairview Police Department	840	_]	2

St. Ignatius Police Department	814		2
Bridger Police Department	740		2
Darby Police Department	720		2
Joliet Police Department	650		1
Hot Springs Police Department	590		2
Brockton Police Department	244		1
Totals	Average Size	Average Salary	
36 Agencies	1,883	\$31,558.79	137

^{*}Police Departments include 2 Universities.

Average Starting Salary was not available for Chinook & Fromberg Police Departments Pinesdale Police Department operates on a voluntary basis

TRIBAL AGENCY AVERAGE STARTING SALARY

Agency	Law Enforcement Officer Average Salary	Total Full-time Sworn Officers
Flathead Tribal Police Department		24
BIA Office of Justice Services, Crow Agency		15
Northern Cheyenne Agency		15
Blackfeet Law Enforcement Services		11
Fort Belknap Tribal Police Department		13
Fort Peck Tribes Department of Law & Justice Police		22
Rocky Boy Tribal Law Enforcement Agency		7
Totals 7 Agencies	Average Salary \$33,828.57	107

SHERIFF'S OFFICE SCHOOL RESOURCE OFFICERS

Agency	Population	Number School Resource Officers	Total Full-time Sworn
Cascade County Sheriff's Office	22,929	1	129
Anaconda-Deer Lodge County LEA	8,792	1	18
Gallatin County Sheriff's Office	38,832	1	66
Lake County Sheriff's Office	20,772	3	56
Ravalli County Sheriffs Office	32,367	2	61
Butte-Silver Bow LED	33,009	2	98
Wibaux County Sheriff's Office	887	1	2
Yellowstone County Sheriff's Office	32,487	3	147
TOTALS	190,075	14	577

POLICE DEPARTMENT SCHOOL RESOURCE OFFICERS

Agency	Population	Number School Resource Officers	Total Full-time Sworn
Great Falls Police Department	59,984	4	122
Miles City Police Department	8,141	1	19
Lewistown Police Department	5,936	1	23
Columbia Falls Police Department	5,569	1	10
Kalispell Police Department	22,568	2	40
Bozeman Police Department	40,892	2	61
West Yellowstone Police Department	1,549	1	10
Helena Police Department	30,520	4	73
Missoula Police Department	70,559	5	121
Livingston Police Department	7,461	1	15
Hamilton Police Department	5,129	1	16
Wolf Point Police Department	2,562	1	9
Billings Police Department	108,039	5	147
Laurel Police Department	6,841	2	17
TOTALS	375,750	31	683

SHERIFF'S OFFICE & POLICE DEPARTMENTS TOTALS

Agencies = 22 20% of total reported agencies

Population covered = 565,825 57% of total population

School Resource Officers = 45 3% of total reported sworn officers

TRIBAL AGENCY SCHOOL RESOURCE OFFICERS

Agency	Number School Resource Officers	Total Full-time Sworn
Flathead Tribal Police Department	1	31
Fort Peck Tribes Department of Law & Justice Police	1	24
Northern Cheyenne Agency, BIA-OJS	1	22
Rocky Boy Tribal LEA	1	17
TOTALS	4	94

Agencies = 4 57% of total reported agencies

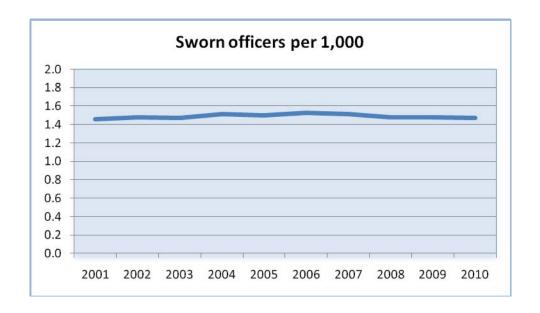
School Resource Officers = 4 4% of total reported sworn officers

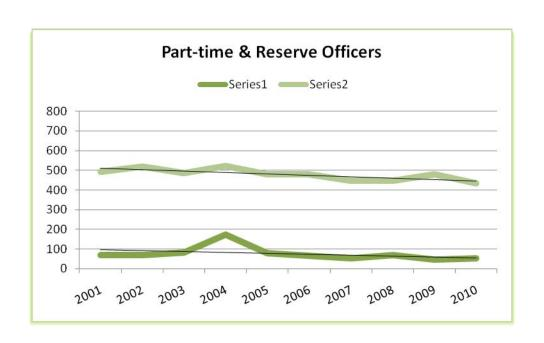
SHERIFF'S OFFICE & POLICE DEPARTMENT GANG UNITS				
Agency Number Full-time Number Part-time Gang Unit Gang Unit Total Full-time				
Roosevelt Sheriff's Office	1	0	25	
Great Falls Police Department 1 1 122				
Totals	2	1	147	

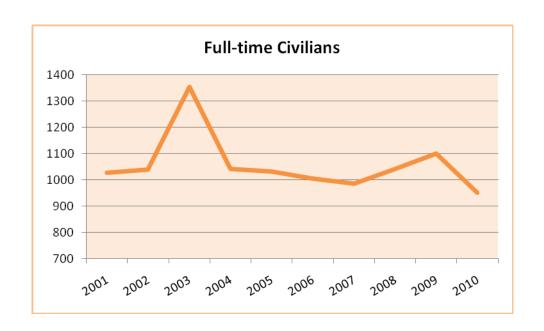
TRIBAL AGENCY GANG UNITS

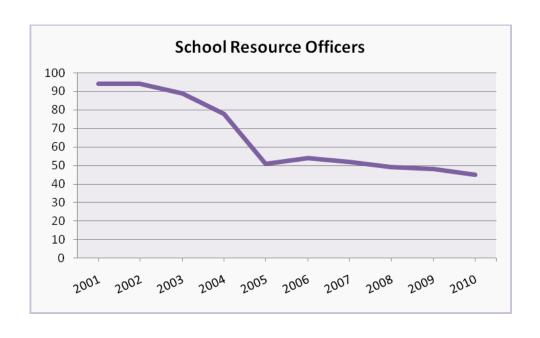
Fort Peck Tribes Department of Law & Justice Police	1	0	24
Totals	1	0	24

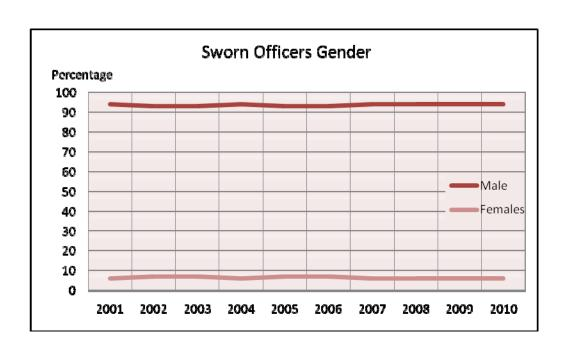
SHERIFF'S OFFICE & POLICE DEPARTMENT 10 Year Trends











INCIDENTS by AGENCY - 2010			
Agency	Population	Number of Reportable Incidents	
Beaverhead SO	4,764	169	
Dillon PD	4,250	299	
Big Horn SO	13,136	1,085	
Blaine SO	5,211	178	
Broadwater SO	4,869	200	
Carbon SO	5,917	155	
Red Lodge PD	2,531	222	
Bridger PD	740	20	
Joliet PD	650	22	
*Fromberg PD	438	38	
Carter SO	1,197	9	
Cascade SO	22,929	896	
Great Falls PD	59,984	6,297	
Chouteau SO	3,688	44	
Fort Benton PD	1,438	85	
Custer SO	3,074	119	
Miles City PD	8,141	805	
Daniels SO	1,686	27	
Dawson SO	3,932	293	
Glendive PD	4,635	807	
Anaconda-Deer Lodge LEA	8,792	783	
Fallon SO	1,088	31	
Baker PD	1,647	65	
Fergus SO	5,279	159	
Lewistown PD	5,936	454	
Flathead SO	54,952	2,220	
Columbia Falls PD	5,569	592	
Whitefish PD	8,776	724	
Kalispell PD	22,568	2,905	
Gallatin SO	38,832	1,151	
Bozeman PD	40,892	3,004	
Belgrade PD	8,518	740	
Three Forks PD	2,004	66	
West Yellowstone PD	1,549	38	
Manhattan PD	1,712	39	
Montana State University PD	16,242	572	
Garfield SO	1,172	3	
Glacier SO	10,495	138	
Cut Bank PD	3,179	421	
Granite SO	2,902	198	

Hill SO	7,015	433
Havre PD	9,726	1,310
Jefferson SO	10,192	316
Boulder PD	1,503	58
Judith Basin SO	2,038	32
Lake SO	20,772	1,003
Polson PD	5,383	1,248
Ronan PD	2,030	362
St Ignatius PD	814	100
Lewis & Clark SO	30,266	1,187
Helena PD	30,520	2,974
East Helena PD	2,204	101
Lincoln SO	13,960	770
Libby PD	2,898	383
Eureka PD	1,002	102
Troy PD	969	163
McCone SO	1,604	38
Madison SO	6,491	254
Ennis PD	1,077	36
Meagher SO	1,918	82
Mineral SO	3,853	63
Missoula SO	40,108	1,844
Missoula PD	70,559	7,809
University of Montana PD	16,800	291
Musselshell SO	4,641	203
Park SO	8,606	351
Livingston PD	7,461	577
*Petroleum	438	21
Phillips SO	3,914	262
Pondera SO	3,317	25
Conrad PD	2,481	138
Powell SO	7,127	177
Prairie SO	1,108	16
Ravalli SO	33,087	1,496
Hamilton PD	5,129	996
Stevensville PD	2,087	127
*Darby PD	720	119
Richland SO	4,489	159
Sidney PD	4,855	494
*Fairview PD	840	87
Roosevelt SO	6,649	292
Wolf Point SO	2,562	468
*Brockton PD	244	198

Rosebud SO	6,910	258
Colstrip PD	2,395	249
Sanders SO	7,949	292
Hot Springs PD	590	58
Thompson Falls PD	1,450	98
Plains SO	1,268	50
Sheridan SP	3,191	258
Butte-Silver Bow LEA	33,009	3,895
Stillwater SO	6,825	215
Columbus PD	2,078	71
Sweet Grass SO	3,694	148
Teton SO	6,094	163
Toole SO	5,174	366
*Treasure SO	596	17
Valley SO	3,879	148
Glasgow PD	2,854	280
Wibaux SO	887	6
Yellowstone SO	32,487	1,664
Billings PD	108,039	10,527
Laurel PD	6,841	697

ARRESTS by AGENCY - 2010							
	Arrest Type						
Agency	Population	Total Number of Reportable Arrests	On view Arrest (Custody)	Summoned/ Cited	Taken into Custody (Warrant)	Arrest Rate per 1,000	
Beaverhead SO	4,764	106	39	48	19	22.3	
Dillon PD	4,250	338	117	187	34	79.5	
Big Horn SO	13,136	969	445	28	496	73.8	
Blaine SO	5,211	69	51	17	1	13.2	
Broadwater SO	4,869	13	10		3	2.7	
Carbon SO	5,917	64	29	30	5	10.8	
Red Lodge PD	2,531	113	42	44	27	44.6	
Bridger PD	740	0	0	0	0	0.0	
Joliet PD	650	8	7	1	0	12.3	
*Fromberg PD	438	37				84.5	
Carter SO	1,197	4	1	3	0	3.3	
Cascade SO	22,929	531	228	232	71	23.2	
Great Falls PD	59,984	3,601	1,514	2,051	36	60.0	
Chouteau SO	3,688	23	16	5	2	6.2	
Fort Benton PD	1,438	38	0	23	15	26.4	
Custer SO	3,074	51	21	29	1	16.6	
Miles City PD	8,141	457	230	220	7	56.1	
Daniels SO	1,686	15	0	15	0	8.9	
Dawson SO	3,932	171	63	19	89	43.5	
Glendive PD	4,635	364	60	134	170	78.5	
Anaconda-Deer Lodge LEA	8,792	199	86	56	57	22.6	
Fallon SO	1,088	14	1	10	3	12.9	
Baker PD	1,647	38	13	20	5	23.1	
Fergus SO	5,279	48	18	4	26	9.1	
Lewistown PD	5,936	200	46	110	44	33.7	
Flathead SO	54,952	851	366	431	54	15.5	
Columbia Falls PD	5,569	282	163	55	64	50.6	
Whitefish PD	8,776	419	284	28	107	47.7	
Kalispell PD	22,568	1,296	743			57.4	
Gallatin SO	38,832	452	215	211	26	11.6	
Bozeman PD	40,892	1,457	455	952	50	35.6	
Belgrade PD	8,518	274	127	135	12	32.2	
Three Forks PD	2,004	66	14	19	33	32.9	
West Yellowstone PD	1,549	20	20	0	0	12.9	
Manhattan PD	1,712	13	3	9		7.6	
Montana State University PD	16,242	62	12	46	4	3.8	
Garfield SO	1,172	1	0	1	0	0.9	
Glacier SO	10,495	26	24	0	2	2.5	
Cut Bank PD	3,179	243	146	35	62	76.4	
Granite SO	2,902	1	1 1	0	02	0.3	
Hill SO	7,015	337	122	117	98	48.0	
Havre PD	9,726	1,018	465	292	261	104.7	
Jefferson SO	10,192	161	11	55	95	15.8	
Boulder PD	1,503	8	0	0	8	5.3	
Judith Basin SO	2,038	22	20	0	2	10.8	
Lake SO	20,772	74	68	0		3.6	
Polson PD	5,383	46	45		1	3.6 8.5	
רטוטטוו דט	ე,ა <u>ი</u> ა	40	45	U		8.5	

Ronan PD	2,030	202	65	123	14	99.5
St Ignatius PD	814	6	5	0	1	7.4
Lewis & Clark SO	30,266	579	10	298	271	19.1
Helena PD	30,520	1,750	80	1,019	651	57.3
East Helena PD	2,204	31	0	0	31	14.1
Lincoln SO	13,960	379	284	10	85	27.1
Libby PD	2,898	149	122	6	21	51.4
Eureka PD	1,002	35	26	0	9	34.9
Troy PD	969	48	42	2	4	49.5
McCone SO	1,604	15	4	7	4	9.4
Madison SO	6,491	147	64	71	12	22.6
Ennis PD	1,077	7	1	0	6	6.5
Meagher SO	1,918	6	5	0	1	3.1
Mineral SO	3,853	48	43	1	4	12.5
Missoula SO	40,108	786	284	219	283	19.6
Missoula PD	70,559	4,945	1,875	2,938	132	70.1
University of Montana PD Musselshell SO	16,800 4,641	130 22	25 19	103	3	7.7 4.7
Park SO		67	39	10	18	
	8,606					
Livingston PD	7,461	208	97	67	44	27.9
*Petroleum	438	5	/1	100	0	11.4
Phillips SO	3,914	191	61	122	8	48.8
Pondera SO	3,317	16	9	7	0	
Conrad PD	2,481	82	50	16	16	
Powell SO	7,127	61	22	30	9	
Prairie SO	1,108	8	4	4	0	
Ravalli SO	33,087	511	230	270	11	15.4
Hamilton PD	5,129	593	240	251	102	115.6
Stevensville PD	2,087	56	19	31	6	26.8
*Darby PD	720	100		2.1		138.9
Richland SO	4,489	74	0	31	43	16.5
Sidney PD	4,855	367	189	99	79	75.6
*Fairview PD	840	47				56.0
Roosevelt SO	6,649	188	0	42	146	28.3
Wolf Point SO	2,562	462	0	166	296	
*Brockton PD	244	198				811.5
Rosebud SO	6,910	218	136	55	27	31.5
Colstrip PD	2,395	80	22	37	21	33.4
Sanders SO	7,949	71	56	3	12	
Hot Springs PD	590	19	11	0	8	
Thompson Falls PD	1,450	15	12	0	3	
Plains SO	1,268	40	16	20	4	31.5
Sheridan SP	3,191	72	36	9	27	22.6
Butte-Silver Bow LEA	33,009	2,016	1,092	518	406	
Stillwater SO	6,825	134	46	82	6	
Columbus PD	2,078	43	4	37	2	
Sweet Grass SO	3,694	102	1	21	80	
Teton SO	6,094	32	20	1	11	5.3
Toole SO	5,174	75	17	1	57	14.5
*Treasure SO	596	13				21.8
Valley SO	3,879	94	32	53	9	24.2
Glasgow PD	2,854	165	75	69	21	57.8
Wibaux SO	887	3	3	0	0	3.4
Yellowstone SO	32,487	573	181	246	146	17.6

Billings PD	108,039	2,678	2,122	402		24.8
Laurel PD	6,841	461	212	55	194	67.4

^{*}Reported in Paper Summary format which does not include "Arrest Type" information

Montana Board of Crime Control

Governor Appointed Members (Area code is 406 unless indicated otherwise)

Mike Anderson

State Auditor's Office Chief Investigator 2 Beaver Creek Blvd Havre, MT 59501

Phone: 444-0172 Fax: 444-3497 Representing: Public Member,

Chairperson

Term Expires: 1/1/2013

Mikie Baker-Hajek

Citizen
P.O. Box 2806
Great Falls, MT 59403

Representing: Community Based

Organization

Term Expires: 1/1/2013

Steve Bullock

Attorney General
215 North Roberts
P.O. Box 210401
Helena, MT 59620-1401

Phone: 444-2026 Fax: 444-3549 Representing: Attorney General

Term Expires: 1/1/2013

Pam Carbonari

Citizen
P.O. Box 2445

Kalispell, MT 59903

Phone: 755-8941 Fax: 755-6052 Representing: Local Government, Youth Justice Council Chairperson

Term Expires: 1/1/2013

Jim Cashell

Gallatin County Sheriff 615 South 16th Avenue Bozeman, MT 59715

Phone: 582-2125 Fax: 582-2126

Representing: Local Law

Enforcement

Term Expires: 1/1/2013

Brenda Desmond

4th Judicial District Standing Master 200 West Broadway Missoula, MT 59802

26

Phone: 258-4728 Fax: 258-4739 Representing: Judge/Judiciary

Term Expires: 1/1/2015

Lynn Erickson

Probation Officer 1707 N 1st St Ste A Hamilton, MT 59840

Phone: 363-2882 ext. 204 Fax:

228-4601

Representing: Local Law

Enforcement

Term Expires: 1/1/2013

Mike Ferriter

Department of Corrections Director

5 South Last Chance Gulch

P.O. Box 201301

Helena, MT 59620-1301

Phone: 444-3901 Fax: 444-4920 Representing: Law Enforcement

Term Expires: 1/1/2015

Harold Hanser

Citizen

624 Avenue C Billings, MT 59102

Phone: 259-9655

Representing: Public Representative

Term Expires: 1/1/2013

Randi Hood

Chief Public Defender 44 West Park Avenue Butte, MT 59701

Phone: 496-6082 Fax: 496-6098 Representing: Criminal Justice

Agency

Term Expires: 1/1/2015

Rick Kirn

Fort Peck Executive Board Member P.O. Box 1267
Poplar, MT 59255

Representing: Tribal Government

Term Expires: 1/1/2015

Sherry Matteucci

Attorney 2942 Upper Highwood Drive Billings, MT 59102 Phone: 252-1000

Representing: Public Representative

Term Expires: 1/1/2015

Steve McArthur

Director of Community Correctional Programs and Transportation 81 West Park Street Butte, MT 59701

Phone: 782-0417 Fax: 782-6964

Representing: Community

Corrections

Term Expires: 1/1/2013

Lois Menzies

Court Administrator P.O. Box 203005 Helena, MT 59620

Phone: 841-2957 Fax: 841-2955 Representing: Judge/Judiciary

Term Expires: 1/1/2015

Nickolas Murnion

Valley County Attorney 501 Court Square, #20 Glasgow, MT 59230

Phone: 228-6286 Fax: 228-9027 Representing: Law Enforcement

Term Expires: 1/12013

Laura Obert

Broadwater County Commissioner PO Box 196

Townsend, MT 59644 Phone: 980-2050

Representing: Local Government

Term Expires: 1/1/2013

Angela Russell

Tribal Court Representative PO Box 333

Lodge Grass, MT 59050

Phone: 860-2794

Representing: Public Representative

Term Expires: 1/1/2015

Godfrey Saunders

Citizen 8277 Cottonwood Road

Bozeman, MT 59718 Phone: 579-4428

Representing: Educator Term Expires: 1/1/2015