Montana Law Enforcement Employees

2012 Report



Montana Law Enforcement Employees 2012 Report

Published by the Montana Board of Crime Control Statistical Analysis Center

Mike Anderson, Chair (2006-2012) Brooke Marshall, Executive Director

This report was compiled by the Montana Board of Crime Control Statistical Analysis Center:

Kathy Ruppert, Data Manager Tyson McLean, SAC Director/Statistician

Published:

August 2013

Montana Board of Crime Control 5 S Last Chance Gulch Helena, MT 59620-1408 (406) 444-3604

> Fax: (406) 444-4722 TTY: (406) 444-7099

ALTERNATIVE FORMATS OF THIS DOCUMENT
WILL BE PROVIDED UPON REQUEST.
PERSONS WITH DISABILITIES WHO REQUIRE THIS MATERIAL
IN ANOTHER FORMAT SHOULD CONTACT
THE MONTANA BOARD OF CRIME CONTROL
AT THE FOLLOWING ADDRESS:

5 S LAST CHANCE GULCH, HELENA, MT 59620-1408 Phone: 406-444-3604; Fax: 406-444-4722; TTY: 406-444-7099

TABLE OF CONTENTS

Introduction1
Full-time Law Enforcement Employees2
Part-time Sworn and Reserve Employees2
Full-time Sworn Officers by Gender
Other Agencies with Full-time Sworn Officers4
Sheriff's Office Detention Employees5
Tribal Agency Detention Employees5
Sheriff's Office Full-time Officers per 1,0006
Police Department Full-time Officers per 1,0008
Sheriff's Office Average Starting Salary10
Police Department Average Starting Salary11
Tribal Agency Average Starting Salary11
Sheriff's Office School Resource Officers12
Police Department School Resource Officers12
Tribal Agency School Resource Officers13
Sheriff's Office & Police Department 10 Year Trends14
Montana Statewide – 2012 Report17
Incidents by Agency18
Arrests by Agency20
MRCC Board Members 22

2012 LAW ENFORCEMENT EMPLOYEES

The Montana Board of Crime Control (MBCC) conducts an annual employee survey of the state's law enforcement agencies. The survey is used to determine the number and type of personnel employed by Montana law enforcement agencies as of October 31 of that year.

The law enforcement agencies include police departments, county sheriffs' offices, state agencies whose employees have the power of arrest, Tribal law enforcement, agencies, university police, and airport security. Federal employees working in Montana i.e., Federal Bureau of Investigation, Drug Enforcement Agency, and Border Patrol are not included in the survey.

A total of 94 police departments and sheriff's offices responded to the 2012 survey. Information for the following seven sheriff's offices was not available: Bighorn, Dawson, Granite, Missoula, Powell, Roosevelt, and Yellowstone. Information for the following nine police departments was not available: Bridger, Brockton, Eureka, Joliet, Lewistown, Libby, Pinesdale, Three Forks, and University of Montana. MBCC would not be able to present this information if it weren't for the cooperation of these law enforcement agencies. The effort and time that went into completing the survey are greatly appreciated.

Sworn officers are those with the power to make arrests. A sworn officer may be either a staff or line officer. Staff officer functions are primarily administrative, while a line officer mainly provides direct services. Civilian employees in sheriffs' offices and police departments typically include the detention officers, dispatchers, records employees, and office staff. They do not have powers of arrest. Part-time law enforcement officers have the same powers as full-time officers. Reserve employees are part-time volunteer members of a law enforcement agency. The appointing authority has control of a reserve officer's scope of authority.

An estimated total population of 1,005,141 for 2012 was used to calculate the statewide rate per capita. This population includes police departments and county sheriffs' offices. The United States Department of Justice, Federal Bureau of Investigation, provides this estimated population. An additional 14,153 was used to account for Montana State University students. Family members of students living in university housing are included.

Full-time Law Enforcement Employees						
Agency	Number of Agencies	Sworn Employees	Civilian Employees	Total Full-time Employees		
Sheriff's Offices	49	605	411	1,016		
Police Departments *	45	748	167	915		
Total Sheriff's Office & Police Departments	94	1,353	578	1,931		
	1					
Airport Security	2	9	0	9		
State Agencies	5	450	121	571		
Tribal Agencies	4	76	28	104		
University Security	1	17	14	31		
Total, Other Agencies	12	552	163	715		
Statewide Totals	106	1,905	741	2,646		

^{*} Police Departments does not include 1 University. See University Security.

Part-time Sworn and Reserve Employees						
Agency	Reserve Officers	Part-time Sworn Officers				
Sheriff's Offices	272	24				
Total Agencies	38	14				
Police Departments *	66	19				
Total Agencies	21	11				
	Г					
Total Sheriff's Offices & Police Departments	338	43				
Total Agencies	59	25				

^{*} Police Departments includes 1 University.

Full-time Sworn Officers by Gender								
Agency	Number of Male Officers	%	Number of Female Officers	%				
Sheriff's Offices	572	94.5%	33	5.5%				
Police Departments *	693	92.6%	55	7.4%				
Subtotal	1,265	93.5%	88	6.5%				
Airport Security	9	100%	0	0%				
State Agencies	365	81.1%	85	18.9%				
Tribal Agencies	67	88.2%	9	11.8%				
University Security	13	76.5%	4	23.5%				
Totals	1,719	90.2%	186	9.8%				

^{*} Police Departments does not include 1 University. See University Security.

Other Agencies with Full-time Sworn Officers					
Chata Aganaias	Number of	Number of			
State Agencies	Sworn Officers	Civilians			
Fish, Wildlife and Parks, DOJ	105	0			
Gambling Investigation Bureau, DOJ	16	8			
Highway Patrol Division, DOJ	223	55			
Department of Livestock	22	24			
Motor Carriers, DOT	84	34			
Total 5 Agencies	450	121			
Universities					
Montana State University Police Department	17	14			
Total 1 Agency	17	14			
Airports					
Great Falls International Airport Authority Police	1	0			
Missoula County Airport Authority	8	0			
Total 2 Agencies	9	0			
Tribal Agencies					
Crow Agency Tribal Police	21	8			
Flathead Tribal Police	20	11			
Fort Peck Department of Law & Justice	23	3			
Northern Cheyenne Tribal Police	12	6			
Total 4 Agencies	76	28			

Agencies missing data: State Agencies Department of Corrections Division of Criminal Investigations, DOJ

Universities
University of Montana Office of Public Safety

Airports
Bert Mooney Airport Police
Billings Logan Airport Police Department
Gallatin Airport Authority Department of Public Safety

Tribal Agencies
Fort Belknap Law Enforcement Office
Blackfeet Law Enforcement Services
Rocky Boy Law Tribal Police Department

SHERIFF'S OFFICE DETENTION EMPLOYEES

Agency	Population	Adult	Juvenile	Total
Flathand Chariffla Office	•	Detention Officers		Detention Employees
Flathead Sheriff's Office	60,621	26	10	36
Gallatin Sheriff's Office	41,329	47	0	47
Butte-Silver Bow Law	34,622	28	0	28
Enforcement Department	·			
Lewis & Clark Sheriff's Office	33,919	25	0	25
Ravalli Sheriff's Office	32,844	16	0	16
Cascade Sheriff's Office	23,046	89	0	89
Lake County Sheriff's Office	21,842	19	0	19
Lincoln Sheriff's Office	15,095	8	0	8
Glacier Sheriff's Office	10,780	6	0	6
Jefferson Sheriff's Office	10,271	4	0	4
Anaconda-Deer Lodge Law	0.274	8	0	0
Enforcement Agency	9,364	8	0	8
Sanders Sheriff's Office	8,588	5	0	5
Park Sheriff's Office	8,560	8	0	8
Rosebud Sheriff's Office	7,180	4	0	4
Madison Sheriff's Office	6,872	2	0	2
Hill Sheriff's Office	6,844	10	0	10
Broadwater Sheriff's Office	5,792	11	0	11
Fergus Sheriff's Office	5,687	6	0	6
Musselshell Sheriff's Office	4,734	1	0	1
Chouteau Sheriff's Office	4,363	2	0	2
Mineral Sheriff's Office	4,363	6	0	6
Valley Sheriff's Office	4,215	4	0	4
Richland Sheriff's Office	3,884	9	12	21
Custer Sheriff's Office	3,337	8	0	8
Wheatland Sheriff's Office	2,155	4	0	4
Totals	•			
25 Agencies	370,307	356	22	378

TRIBAL AGENCY DETENTION EMPLOYEES

Agamay	Population	Adult	Juvenile	Total
Agency	Population	Detention Officers	Detention Officers	Detention Employees
Flathead Tribal Police	N/A	7	0	7
Department	IV/A	1	U	1
Totals				
1 Agency		7	0	7

SHERIFF'S OFFICE FULL-TIME OFFICERS per 1,000

Shekirr 3 Office Fold-Tilvie OfficeR3 per 1,000							
Agency	Population	Total Full-time Male Sworn	Total Full-time Female Sworn	Total Full-time Sworn	Full-time Sworn Officers per 1,000		
	Popula	ation Over 25,00	nn				
Flathead County Sheriff's Office	60,621	51	3	54	0.89		
Gallatin County Sheriff's Office	41,329	44	4	48	1.16		
Butte-Silver Bow Law Enforcement Department	34,622	44	5	49	1.42		
Lewis & Clark County Sheriff's Office	33,919	43	1	44	1.30		
Ravalli County Sheriffs Office	32,844	31	0	31	0.94		
Totals	02/011	<u> </u>			017.		
5 Agencies	203,335	213	13	226	1.11		
	Populati	ion 10,000 - 24	.999				
Cascade County Sheriff's Office	23,046	31	3	34	1.48		
Lake County Sheriff's Office	21,842	22	2	24	1.10		
Lincoln County Sheriff's Office	15,095	20	1	21	1.39		
Glacier County Sheriff's Office	10,780	13	0	13	1.21		
Jefferson County Sheriff's Office	10,271	12	0	12	1.17		
Totals							
5 Agencies	81,034	98	6	104	1.28		
	Popula	ition 5,000 - 9,9	199				
Anaconda-Deer Lodge Law Enforcement Agency		18	1	19	2.03		
Sanders County Sheriff's Office	8,588	10	1	11	1.28		
Park County Sheriff's Office	8,560	15	0	15	1.75		
Stillwater County Sheriff's Office	7,286	8	1	9	1.24		
Rosebud County Sheriff's Office	7,180	12	0	12	1.67		
Madison County Sheriff's Office	6,872	10	0	10	1.46		
Hill County Sheriff's Office	6,844	11	1	12	1.75		
Carbon County Sheriff's Office	6,225	9	0	9	1.45		
Teton County Sheriff's Office	6,133	11	0	11	1.79		
Broadwater County Sheriff's Office	5,792	8	1	9	1.55		
Fergus County Sheriff's Office	5,687	8	1	9	1.58		
Blaine County Sheriff's Office	5,387	7	1	8	1.49		
Toole County Sheriff's Office	5,275	12	1	13	2.46		
Beaverhead County Sheriff's Office	5,120	7	0	7	1.37		
Totals	3,120	•	Ů	,	1.57		
14 Agencies	94,313	146	8	154	1.63		
	Popula	ation Under 5,0	00				
Musselshell Sheriff's Office	4,734	8	0	8	1.69		
Richland County Sheriff's Office	3,884		0	9	2.32		
Chouteau County Sheriffs Office	4,363	9	0	9	2.06		
Phillips County Sheriff's Office	4,280	6	1	7	1.64		
Mineral County Sheriff's Office	4,237	6	0	6	1.42		
Valley County Sheriff's Office	4,215	6	0	6	1.42		
Pondera County Sheriff's Office	3,667	7	0	7	1.91		
Sweet Grass County Sheriff's Office	3,648	7	0	7	1.92		
Sheridan County Sheriff's Office	3,484	7	1	8	2.30		
Custer County Sheriff's Office	3,337	6	0	6	1.80		
Liberty County Sheriff's Office	2,419	5	0	5	2.07		
Wheatland County Sheriff's Office	2,155	4	1	5	2.32		
Judith Basin County Sheriff	2,018	4	0	4	1.98		

Meagher County Sheriff's Office	1,924	4	0	4	2.08
Daniels County Sheriff's Office	1,775	3	0	3	1.69
Powder River County Sheriff's Office	1,750	3	0	3	1.71
McCone County Sheriff's Office	1,723	3	1	4	2.32
Garfield County Sheriff's Office	1,260	1	1	2	1.59
Fallon County Sheriff's Office	1,185	4	0	4	3.38
Prairie County Sheriff's Office	1,167	3	0	3	2.57
Carter County Sheriff's Office	1,160	4	0	4	3.45
Wibaux County Sheriff's Office	992	2	0	2	2.02
Golden Valley County Sheriff	871	2	0	2	2.30
Treasure County Sheriff's Office	732	1	1	2	2.73
Petroleum County Sheriff's Office	494	1	0	1	2.02
Totals					
25 Agencies	61,474	115	6	121	1.97
Grand Totals					
49 Agencies	440,156	572	33	605	1.37
Grand Totals PD & SO					
94 Agencies	889,975	1,265	88	1,353	1.52

POLICE DEPARTMENT FULL-TIME OFFICERS per 1,000

POLICE DEPARTMENT FULL-TIME OFFICERS PER 1,000					
Agency	Population	Total Full-time Male Sworn	Total Full-time Female Sworn	Total Full- time Sworn	Full-time Sworn Officers per 1,000
		Wale Sworn	Temale Sworm	time Sworm	Officers per 1,000
	Popula	tion Over 100,00	00		
Billings Police Department	106,371		13	141	1.33
Totals					
1 Agency	106,371	128	13	141	1.33
Missaula Dalias Danastarant		on 50,000 - 99,9		99	1.4/
Missoula Police Department	67,758 59,360		12		1.46
Great Falls Police Department Totals	59,360	80	4	84	1.42
2 Agencies	127,118	167	16	183	1.44
	121/110				
		on 25,000 - 49,9			_
Bozeman Police Department	38,289		7	62	1.62
Helena Police Department	28,791	51	1	52	1.81
Totals			_		
2 Agencies	67,080	106	8	114	1.70
	Ponulati	on 10,000 - 24,9	999		
Kalispell Police Department	20,147		3	35	1.74
Montana State University Police Department *	14,153		4	17	1.20
Totals					
2 Agencies	34,300	45	7	52	1.52
		tion 5,000 - 9,99			
Havre Police Department	9,667		0	20	2.07
Miles City Police Department	8,497		0	17	2.00
Belgrade Police Department	7,601		0	15	1.97
Livingston Police Department	7,017		1	14	2.00
Laurel Police Department	6,861		0	13	1.89
Whitefish Police Department Sidney Police Department	6,428 5,474		0 1	15 13	2.33
Totals	5,474	12	ı	13	2.31
7 Agencies	51,545	105	2	107	2.08
					•
		tion Under 5,00			1
Glendive Police Department	4,981		1	9	1.81
Columbia Falls Police Department Polson Police Department	4,740 4,555		2	9 13	1.90 2.85
Hamilton Police Department	4,333		1	15	3.41
Dillon Police Department	4,404		0	8	1.93
Glasgow Police Department	3,324		0	7	2.11
Cut Bank Police Department	2,939		0	6	2.04
Wolf Point Police Department	2,664		1	7	2.63
Conrad Police Department	2,634		0	5	1.90
Colstrip Police Department	2,264		1	6	2.65
Red Lodge Police Department	2,129		1	7	3.29
East Helena Police Department	2,055		0	5	2.43
Columbus Police Department	1,909		0	4	2.10
Ronan Police Department	1,896		0	4	2.11
Stevensville Police Department	1,833		0	2	1.09
Baker Police Department	1,792		0	5	2.79
Manhattan Police Department	1,564		0	3	1.92
Fort Benton Police Department	1,470		0	4	2.72
Thompson Falls Police Department	1,326		0	3	2.26
West Yellowstone Police Department	1,307		0	6	4.59
Chinook Police Department	1,224		0	4	3.27
Boulder Police Department	1,189		1	2	1.68
Plains Police Department	1,057		0	3	2.84
Troy Police Department	939	2	0	2	2.13

St. Ignatius Police Department	855	1	0	1	1.17
Ennis Police Department	841	1	0	1	1.19
Fairview Police Department	840	0	1	1	1.19
Poplar Police Department	825	3	0	3	3.64
Darby Police Department	720	2	0	2	2.78
Hot Springs Police Department	549	3	0	3	5.46
Fromberg Police Department	438	1	0	1	2.28
Totals					
31 Agencies	63,405	142	9	151	2.38
Grand Totals					
45 Agencies	449,819	693	55	748	1.66
Grand Totals PD & SO					
94 Agencies	889,975	1,265	88	1,353	1.52

^{*}Police Departments includes 1 University.

SHERIFF'S OFFICE AVERAGE STARTING SALARY

		Law Enforcement Officer	Total Full-time
Agency	Population	Average Salary	Sworn Officers
Agendy	1 opulation	morage carary	
	Population Over 25	5,000	
Flathead County Sheriff's Office	60,621		54
Gallatin County Sheriff's Office	41,329		48
Butte-Silver Bow Law Enforcement Department	34,622		49
Lewis & Clark County Sheriff's Office	33,919		44
Ravalli County Sheriffs Office	32,844	Assess Colons	31
Totals 5 Agencies	Average Size 40,667	Average Salary \$46,065.60	226
5 Agencies	40,007	\$46,065.60	220
	Population 10,000 - 2	24,999	
Cascade County Sheriff's Office	23,046		34
Lake County Sheriff's Office	21,842		24
Lincoln County Sheriff's Office	15,095		21
Glacier County Sheriff's Office	10,780		13
Jefferson County Sheriff's Office	10,271		12
Totals	Average Size	Average Salary	
5 Agencies	16,207	\$40,020.80	104
	Population 5,000 - 9	0 000	
Anaconda-Deer Lodge Law Enforcement Agency	9,364	7,777	19
Sanders County Sheriff's Office	8,588	†	11
Park County Sheriff's Office	8,560	†	15
Stillwater County Sheriff's Office	7,286	†	9
Rosebud County Sheriff's Office	7,180	†	12
Madison County Sheriff's Office	6,872	†	10
Hill County Sheriff's Office	6,844		12
Carbon County Sheriff's Office	6,225		9
Teton County County Sheriff's Office	6,133		11
Broadwater County Sheriff's Office	5,792		9
Fergus County Sheriff's Office	5,687		9
Blaine County Sheriff's Office	5,387		8
Toole County Sheriff's Office	5,275		13
Beaverhead County Sheriff's Office	5,120	Assess Colons	7
Totals 14 Agencies	Average Size 6,737	Average Salary \$38,837.21	154
Trigonolos	0,707	\$55/557.21	
	Population Under 5	5,000	
Musselshell Sheriff's Office	4,734	<u> </u>	8
Richland County Sheriff's Office	3,884		9
Chouteau County Sheriffs Office	4,363	-	9
Phillips County Sheriff's Office Mineral County Sheriff's Office	4,280	-	7
Valley County Sheriff's Office	4,237 4,215	+	<u>6</u> 6
Pondera County Sheriff's Office	3,667		7
Sweet Grass County Sheriff's Office	3,648		7
Sheridan County Sheriff's Office	2 404	†	8
Custer County Sheriff's Office	3,484 3,337		6
Liberty County Sheriff's Office	2,419		5
Wheatland County Sheriff's Office	2,155		5
Judith Basin County Sheriff	2,018		4
Meagher County Sheriff's Office	1,924		4
Daniels County Sheriff's Office	1,775		3
Powder River County Sheriff's Office	1,750		3
McCone County Sheriff's Office	1,723		4
Garfield County Sheriff's Office	1,260		2
Fallon County Sheriff's Office	1,185		4
Prarie County Sheriff's Office	1,167		3
Carter County Sheriff's Office	1,160		4
Treasure County Sheriff's Office	732		2
Petroleum County Sheriff's Office	494		1
Totals	Average Size	Average Salary	467
23 Agencies	2,592	\$34,566.57	117

Officer Average Starting Salary was not available for Wibaux and Golden Valley Sheriff's Offices.

POLICE DEPARTMENT AVERAGE STARTING SALARY

Agency	Population	Law Enforcement Officer Average Salary	Total Full-time Sworn Officers
	Population	n Over 100,000	
Billings Police Department	106,371		141
Totals	Average Size	Average Salary	
1 Agency	106,371	\$50,000.00	141
Missaula Dalias Department		50,000 - 110,000	99
Missoula Police Department Great Falls Police Department	67,758 59,360	_	99 84
Totals	Average Size	Average Salary	04
2 Agencies	63,559	\$46,596.00	183
	Population	25,000 - 49,999	
Sozeman Police Department	38,289		62
Helena Police Department	28,791		52
otals	Average Size	Average Salary	
? Agencies	33,540	\$43,070.00	114
	Population	10,000 - 24,999	
alispell Police Department	20,147		35
Montana State University Police Department	14,153		17
otals 2 Agencies	Average Size 17,150	Average Salary \$48,532.50	52
<u> </u>	•		
lavre Police Department	9,667	1 5,000 - 9,999	20
Miles City Police Department	8,497		17
Belgrade Police Department	7,601		15
ivingston Police Department	7,017		14
aurel Police Department	6,861		13
Vhitefish Police Department	6,428		15
sidney Police Department	5,474		13
otals	Average Size	Average Salary	
7 Agencies	7,364	\$39,800.43	107
		n Under 5,000	
Glendive Police Department	4,981		9
Columbia Falls Police Department Polson Police Department	4,740		9 13
Hamilton Police Department	4,555 4,404	_	13 15
Dillon Police Department	4,142	-	8
Glasgow Police Department	3,324		7
Cut Bank Police Department	2,939		6
Volf Point Police Department	2,664		7
onrad Police Department	2,634		5
olstrip Police Department	2,264		6
led Lodge Police Department	2,129		7
ast Helena Police Department	2,055		5
columbus Police Department	1,909		4
tonan Police Department	1,896		4
tevensville Police Department	1,833		2
aker Police Department	1,792		5
Manhattan Police Department	1,564 1,470		3
ort Benton Police Department hompson Falls Police Department	1,470 1,326		<u>4</u> 3
Vest Yellowstone Police Department	1,307		6
hinook Police Department	1,224		4
oulder Police Department	1,189		2
lains Police Department	1,057		3
roy Police Department	939		2
t. Ignatius Police Department nnis Police Department	855		1
airview Police Department	841 840	_	<u>1</u> 1
oplar Police Department	840 825		3
Parby Police Department	720		2
lot Springs Police Department	549		3
romberg Police Department	438		<u>3</u>
Totals	.00	Average Salary	
31 Agencies	2,045	\$33,810.45	151

TRIBAL AGENCY AVERAGE STARTING SALARY

Agency	Population	Law Enforcement Officer Average Salary	Total Full-time Sworn Officers
Crow Agency Tribal Police	N/A		21
Fort Peck Department of Law & Justice	N/A		23
Northern Cheyenne Tribal Police	N/A		12
Totals		Average Salary	
3 Agencies	N/A	\$43,335.00	56

*Average Salary was not available for Flathead Tribal Police Department.

SHERIFF'S OFFICE SCHOOL RESOURCE OFFICERS

Agency	Population		Total Full-time
3 ,	•	Resource Officers	Sworn Officers
Gallatin County Sheriff's Office	41,329	1	48
Butte-Silver Bow LED	34,622	2	49
Cascade County Sheriff's Office	23,046	19	33
Lake County Sheriff's Office	21,842	3	24
Mineral Sheriff's Office	4,237	1	6
TOTALS 5 Agencies	125,076	26	160

POLICE DEPARTMENT SCHOOL RESOURCE OFFICERS

Agency	Population	Number School Resource Officers	Total Full-time Sworn Officers
Billings Police Department	106,371	5	141
Missoula Police Department	67,758	5	99
Great Falls Police Department	59,360	4	84
Bozeman Police Department	38,289	2	62
Helena Police Department	28,791	4	52
Kalispell Police Department	20,147	2	35
Livingston Police Department	7,017	1	14
Laurel Police Department	6,861	2	13
Columbia Falls Police Department	4,740	1	9
Hamilton Police Department	4,404	1	15
Glasgow Police Department	3,324	1	7
West Yellowstone Police Department	1,307	1	6
TOTALS 12 Agencies	348,369	29	537

SHERIFF'S OFFICE & POLICE DEPARTMENTS TOTALS

Agencies = 17 18% of total reported agencies

Population covered = 543,747 52% of total reported agencies population

School Resource Officers = 55 4% of total reported sworn officers

*Police Departments does not include 1 University.

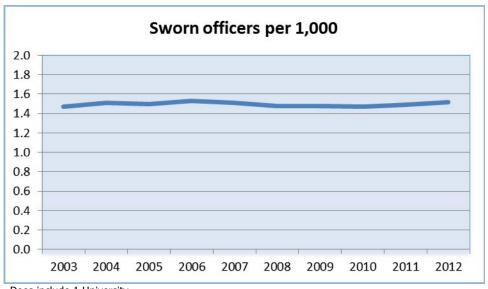
TRIBAL AGENCY SCHOOL RESOURCE OFFICERS

Agency	Population	Number School Resource Officers	Total Full-time Sworn Officers
Crow Agency Tribal Police	N/A	1	21
Flathead Tribal Police Department	N/A	1	20
Fort Peck Department of Law & Justice	N/A	1	23
TOTALS 3 Agencies	N/A	3	64

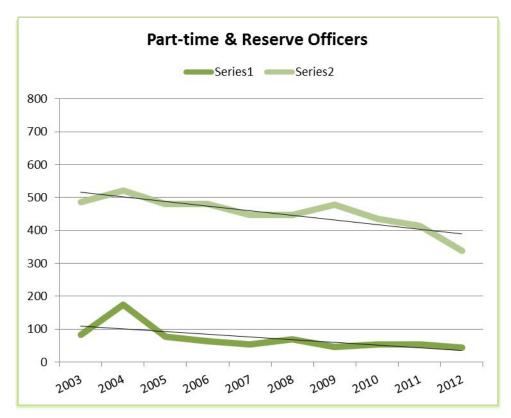
Agencies = 3 75% of total reported agencies

School Resource Officers = 3 4% of total reported sworn officers

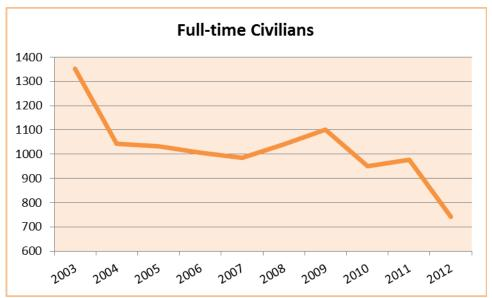
SHERIFF'S OFFICE & POLICE DEPARTMENT 10 Year Trends



Does include 1 University.



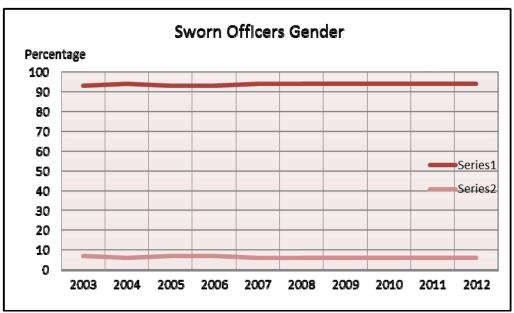
Does include 1 University.



Does not include 1 University.



Does not include 1 University.



Does not include 1 University.

Montana Statewide - 2012

2012 Population Estimate	1,005,141
Offense Overview	
Offense Total	57,446
Number Cleared	17,538
Percent Cleared	30.53 %
Group A Crimes per 100,000 population	5,715.2
Arrest Overview	
Total Arrests	32,399
Adult Arrests	25,553
Juvenile Arrests	6,846
Unknown Age	1
Arrests per 100,000 population	3,223.3
Average number offenses/incident	0.87

Group B Arrests		
Offense	Adult	Juvenile
Bad Checks (90A)	49	1
Curfew/Loitering/Vagrancy Violations (90B)	9	493
Disorderly Conduct (90C)	2,818	694
Driving Under the Influence (90D)	4,560	56
Family Offenses (Nonviolent) (90F)	339	72
Liquor Law Violations (90G)	3,143	1,259
Peeping Tom (90H)	5	3
Runaway (90I)	0	428
Trespass of Real Property (90J)	1,132	182
Total Group B	12,055	3,188

	Offenses		Arre	ests
Group A Offenses	Reported	Cleared	Adult	Juvenile
Crimes Against Persons				
Murder and Nonnegligent Manslaughter (09A)	20	11	8	0
Negligent Manslaughter (09B)	2	0	0	0
Kidnapping/Abduction (100)	199	94	80	8
Forcible Rape (11A)	327	77	42	9
Forcible Sodomy (11B)	53	8	1	2
Sexual Assault With An Object (11C)	11	2	1	0
Forcible Fondling (11D)	665	110	63	23
Incest (36A)	54	19	9	6
Statutory Rape (36B)	48	7	3	0
Aggravated Assault (13A)	1,966	1,059	794	95
Simple Assault (13B)	7,279	4,500	3,676	
Intimidation (13C)	320	86	67	2
Crimes Against Property	020	00	01	_
	185	41	31	17
Arson (200)	165	2	2	0
Bribery (510)	·		272	98
Burglary/Breaking & Entering (220)	3,533	380	67	6
Counterfeiting/Forgery (250)	525	90	1,166	
Destruction/Damage/Vandalism of Property (290)	11,303	1,718	39	327
Embezzlement (270)	121	46	80	8
False Pretenses/Swindle/Confidence Game (26A)	907	116	24	7
Credit Card/Automatic Teller Fraud (26B)	352	37	14	0
Impersonation (26C)	473	22		0
Welfare Fraud (26D)	11	5	4	0
Wire Fraud (26E)	2	1	140	
Motor Vehicle Theft (240)	1,559	245	57	
Robbery (120)	211	64		6
Stolen Property Offenses (280)	67	40	33	6 0
Pocket-picking (23A)	26	2	2	_
Purse-snatching (23B)	50	6	4 000	0
Shoplifting (23C)	3,707	2,380	1,902	
Theft From Building (23D)	3,054	394	246	
Theft From Coin Operated Machine or Device (23E)	19	4	3	0
Theft From Motor Vehicle (23F)	4,960	218	130	
Theft of Motor Vehicle Parts/Accessories (23G)	758	26	20	2
All Other Larceny (23H)	8,210	942	640	251
Crimes Against Society				
Drug/Narcotic Violations (35A)	3,375	2,380	1,937	
Drug Equipment Violations (35B)	2,798	2,212	1,792	451
Betting/Wagering (39A)	0	0	0	0
Operating/Promoting/Assisting Gambling (39B)	2	0	0	0
Gambling Equipment Violations (39C)	0	0	0	0
Sports Tampering (39D)	0	0	0	0
Pornography/Obscene Material (370)	14	4	1	0
Prostitution (40A)	17	4	4	0
Assisting or Promoting Prostitution (40B)	3	1	1	0
Weapon Law Violations (520)	256	185	140	
Total Group A Offenses	57,446	17,538	13,498	3,658

2012 Incidents by Agency

2012 Incidents by Agency						
Police Departments (PD)	Population	Number of Incidents				
Sheriff's Office (SO)	1 700	0.7				
Baker PD	1,792					
Beaverhead SO	5,120	97				
Belgrade PD	7,601	585				
Billings PD	106,371	9,330				
Blaine SO	5,387	110				
Boulder PD	1,189	34				
Bozeman PD	38,289	3,114				
Broadwater SO	5,792	226				
Carbon SO	6,225	188				
Carter SO	1,160	5				
Cascade SO	23,046	971				
Chinook PD	1,224	N/A				
Choteau SO	4,363	31				
Colstrip PD	2,264	59				
Columbia Falls PD	4,740	304				
Columbus PD	1,909	118				
Conrad PD	2,634	159				
Custer SO	3,337	86				
Cut Bank PD	2,939	349				
Daniels SO	1,775	17				
Darby PD *	720	130				
Deer Lodge Law Enforcement Agency	9,364	475				
Dillon PD	4,142	249				
East Helena PD	2,055	82				
Ennis PD	841	30				
Fairview PD *	840	117				
Fallon SO	1,185	16				
Fergus SO	5,687	149				
Flathead SO	60,621	2,250				
Fort Benton PD	1,470	43				
Fromberg PD	438					
Gallatin SO	41,329					
Garfield SO	1,260	3				
Glacier SO	10,780	476				
Glasgow PD	3,324	331				
Glendive PD	4,981	665				
Golden Valley SO	871	27				
Great Falls PD	59,360					
Hamilton PD	4,404	730				
Havre PD	9,667	1,399				
Helena PD	28,791	2,855				
Hill SO	6,844	2,655				
Hot Springs PD	549	54				
Jefferson SO	10,271	301				
Judith Basin SO	2,018					
Kalispell PD	20,147	2,275				
Lake SO	21,842	956				
Laurel PD	6,861	695				

Lewis and Clark SO	33,919	964
Liberty SO *	2,419	16
Lincoln SO	15,095	583
Livingston PD	7,017	487
Madison SO	6,872	196
Manhattan PD	1,564	74
McCone SO	1,723	32
Meagher SO	1,924	54
Miles City PD	8,497	683
Mineral SO	4,237	44
Missoula PD	67,758	8,468
Montana State University PD	14,153	538
Musselshell SO	4,734	226
Park SO	8,560	263
Petroleum SO *	494	14
Phillips SO	4,280	227
Plains PD	1,057	67
Polson PD	4,555	902
Pondera SO	3,667	19
Poplar PD	825	123
Powder River SO		N/A
Prairie SO	1,750 1,167	N/A
Ravalli SO		994
Red Lodge PD	32,844	210
Richland SO	2,129 3,884	270
Ronan PD	1,896	380
Rosebud SO	7,180	183
Sanders SO		204
Sheridan SO	8,588	
Sidney PD	3,484	275 593
3	5,474	
Silver Bow Law Enforcement Department	34,622	3,335
St. Ignatius PD Stevensville PD	855	24
Stillwater SO	1,833 7,286	252
Sweet Grass SO Teton SO	3,648	150
	6,133	146
Thompson Falls PD Toole SO	1,326	61
	5,275	272
Treasure SO *	732	7
Troy PD	939	68
Valley SO	4,215	151
West Yellowstone PD	1,307	70
Wheatland SO	2,155	34
Whitefish PD	6,428	518
Wibaux SO	992	11
Wolf Point PD	2,664	649

^{*} End-of-the-Year Paper Summary report.

2012 Arrests by Agency

2012 Arrests by Agency Arrest Type						
Police Departments (PD) Sheriff's Offices (SO)	Population	Total Arrestees	On-View Arrest		Taken Into Custody	
Baker PD	1,792		17	22	C	
Beaverhead SO	5,120					
Belgrade PD	7,601	227	146			
Billings PD	106,371	2901	2253		141	
Blaine SO	5,387	56	7	13	36	
Boulder PD	1,189	15	0	4	11	
Bozeman PD	38,289	1,409	782	565	62	
Broadwater SO	5,792	143	118	21	4	
Carbon SO	6,225	67	17	38	12	
Carter SO	1,160		2	0	C	
Cascade SO	23,046					
Chinook PD	1,224	N/A	N/A	. N/A	N/A	
Choteau SO	4,363	14	12			
Colstrip PD	2,264	14	11			
Columbia Falls PD	4,740		29	<u> </u>		
Columbus PD	1,909	63	16			
Conrad PD	2,634	99				
Custer SO Cut Bank PD	3,337	20 213		9	_	
Daniels SO	2,939 1,775	5			54	
Darby PD *	720					
Deer Lodge Law Enforcement Agency	9,364	267	138		· ·	
Dillon PD	4,142	278				
East Helena PD	2,055	41	110	9		
Ennis PD	841	18			51	
Fairview PD *	840	42	N/A		N/A	
Fallon SO	1,185	14	3			
Fergus SO	5,687	44				
Flathead SO	60,621	678			42	
Fort Benton PD	1,470	18	1	13		
Fromberg PD	438	N/A	N/A	N/A	N/A	
Gallatin SO	41,329	469	256	195	18	
Garfield SO	1,260	1	1	0	C	
Glacier SO	10,780	359	152	83	124	
Glasgow PD	3,324	227	66		20	
Glendive PD	4,981	349	162		64	
Golden Valley SO	871	29	7	16		
Great Falls PD	59,360	3545			15	
Hamilton PD	4,404	418			40	
Havre PD	9,667					
Helena PD	28,791					
Hill SO Hot Springs PD	6,844 549					
Jefferson SO	10,271					
Judith Basin SO	2,018					
Kalispell PD	20,147					
Lake SO	21,842					
Laurel PD	6,861			<u> </u>		
Lewis and Clark SO	33,919					
Liberty SO *	2,419					
Lincoln SO	15,095					
Livingston PD	7,017			70		
Madison SO	6,872	145	45	94	6	
Manhattan PD	1,564	37	16	20	1	
McCone SO	1,723		7	26		
Meagher SO	1,924					
Miles City PD	8,497			196		
Mineral SO	4,237					
Missoula PD	67,758					
Montana State University PD	14,153					
Musselshell SO	4,734					
Park SO	8,560	133	65	48	20	

Petroleum SO *	494	4	N/A	N/A	N/A
Phillips SO	4,280	128	48	74	6
Plains PD	1,057	46	15	28	3
Polson PD	4,555	307	249	15	43
Pondera SO	3,667	22	7	15	0
Poplar PD	825	123	13	25	85
Powder River SO	1,750	N/A	N/A	N/A	N/A
Prairie SO	1,167	10	10	0	0
Ravalli SO	32,844	419	220	196	3
Red Lodge PD	2,129	106	20	64	22
Richland SO	4,724	133	22	39	72
Ronan PD	1,896	250	98	119	33
Rosebud SO	7,180	125	87	19	19
Sanders SO	8,588	64	53	1	10
Sheridan SO	3,484	149	70	50	29
Sidney PD	5,474	334	185	63	86
Silver Bow Law Enforcement Department	34,622	1,821	1,053	505	263
St. Ignatius PD	855	2	2	0	0
Stevensville PD	1,833	38	21	13	4
Stillwater SO	7,286	126	37	74	15
Sweet Grass SO	3,648	100	2	42	56
Teton SO	6,133	20	19	0	1
Thompson Falls PD	1,326	11	10	0	1
Toole SO	5,275	64	4	3	57
Treasure SO *	732	3	N/A	N/A	N/A
Troy PD	939	31	26	4	1
Valley SO	4,215	111	48	48	15
West Yellowstone PD	1,307	60	45	14	1
Wheatland SO	2,155	30	8	6	16
Whitefish PD	6,428	261	147	5	109
Wibaux SO	992	4	3	1	0
Wolf Point PD	2,664	489	0	339	150

^{*} End-of-the-Year Paper Summary report.

MBCC Board Members

Mike Anderson – Chair

Citizen 17 S Dakota Helena MT 59601

Representing: Public Member

Term Expires: 1/1/2013

Steve McArthur

Director of Community Correctional Programs and

Transportation

81 W Park St

Butte MT 59701

Representing: Community Corrections

Term Expires: 1/1/2013

Mike Ferriter

Department of Corrections Director

5 S Last Chance Gulch PO Box 201301

Helena MT 59620-1301

Representing: Law Enforcement

Term Expires: 1/1/2015

Steve Bullock

Attorney General 215 N Roberts PO Box 210401

Helena MT 59620

Representing: Attorney General

Term Expires: 1/1/2013

Nickolas Murnion

Valley County Attorney

501 Court Sq #20 Glasgow MT 59230

Representing: Law Enforcement

Term Expires: 1/1/2013

Lynn Erickson
Probation Officer

3642 Knightbridge Ln Missoula MT 59808

Representing: Local law Enforcement

Term Expires: 1/1/2013

Mikie Baker-Hajek

Citizen

PO Box 2806

Great Falls MT 59403

Representing: Community Based Organization

Term Expires: 1/1/2013

Lois Menzies

Retired/Court Administrator

PO Box 203005 Helena MT 59620

Representing: Judge/Judiciary

Term Expires: 1/1/2015

Harold Hanser

Citizen 624 Ave C

Billings MT 59201

Representing: Public Representative

Term Expires: 1/1/2013

Pam Carbonari

Citizen

PO Box 2445

Kalispell MT 59903

Representing: Local Governemnt, Youth Justice

Advisory Council Chairperson

Term Expires: 1/1/2013

Randi Hood

Chief Public Defender

44 W Park Ave Butte MT 59701

Representing: Criminal Justice Agency

Term Expires: 1/1/2015

Jim Cashell

Retired/Gallatin County Sheriff

615 S 16th Ave

Bozeman MT 59715

Representing: Local Law Enforcement

Term Expires: 1/1/2013

Angela Russell

Attorney

PO Box 333

Lodge Grass MT 59050

Representing: Public Representative

Term Expires: 1/1/2015

Sherry Matteucci

Attorney

2942 Upper Highwood Drive

Billings MT 59102

Representing: Public Representative

Term Expires: 1/1/2015

Laura Obert

Broadwater County Commissioner

PO Box 196

Townsend MT 59644

Representing: Local Government

Term Expires: 1/1/2013

Rick Kirn

Fort Peck Executive Board Member

PO Box 1267

Poplar MT 59255

Representing: Tribal Government

Term Expires: 1/1/2015

Brenda Desmond

4th Judicial District Standing Master

200 W Broadway Missoula MT 59802

Representing: Judge/Judiciary

Term Expires: 1/1/2015

Godfrey Saunders

Citizen

8277 Cottonwood Road Dr

Bozeman MT 59718 Representing: Educator Term Expires: 1/1/2015